Price: \$1,650,000

8 Units in East Hollywood!

4886 Lexington Avenue

LOS ANGELES, CA 90029



4886 Lexington Avenue

Property Highlights

- Just Reduced!
- Great Location near Fountain Ave. & Vermont Ave.
- Walk Score of 93 out 100, Walker's Paradise!
- Charming 1920's building!
- Very spacious units, each averaging over 950 square feet!
- Corner Lot
- Separately metered for gas & electricity and separate H20 heaters!
- 6.86% CAP Rate & 9.83 GRM!

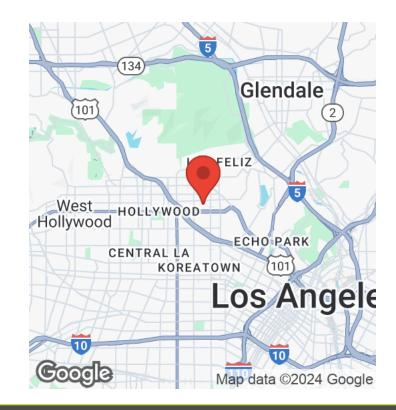


TABLE OF CONTENTS

Property Summary
Executive Summary
Unit Rent Roll
Investment Details
Pro Forma Summary
Property Description
Property Photos
Sale Comparables
Regional Map
Location Maps
Aerial Map
Business Map
Demographics

NICOLE APOSTOLOS

O: (818) 380-5294 C: (818) 268-6854 nicole@investmentsla.com

PROPERTY SUMMARY

8 Units in East Hollywood! 4886 Lexington Avenue | Los Angeles, CA 90029



Property Summary

Property Type:	MultiFamily
Price:	\$1,650,000
Number of Units:	8
Rentable SF	7,740 SF
Lot Size	5,515 SF
Zoning:	LARD1.5
Year Built:	1925
Price/Square Ft	\$213.18
Price/Unit	\$206250
CAP Rate	6.86%
GRM	9.83

Property Overview

Charming 7,740 square foot building situated on a 5,515 square foot LARD1.5 zoned lot. The property is made up of Eight (8) very spacious 1+1 units, each averaging over 950 square feet!

Location Overview

Extremely well located in the heart of East Hollywood, near Fountain Ave. & Vermont Ave., just a few minutes from the 101 Freeway. It's within close proximity to everything Hollywood and Los Feliz have to offer; like Square One, The Good Good, Melody, Found Oyster, and many other restaurants & bars! Moreover, the property is just minutes away from the 101 freeway and has many nearby public transportation options. This location is deemed a "walker's paradise" with a walk score of 91 out of 100, given its close proximity to restaurants, grocery stores, and every day necessities. Kaiser Permanente Hospital, Children's Hospital and Los Angeles City College (LACC) are within one mile of the property as well as many Studios providing many employment opportunities in the local area.



EXECUTIVE SUMMARY

8 Units in East Hollywood! 4886 Lexington Avenue | Los Angeles, CA 90029

Acquisition Cost	S
Purchase Price.	Points and Closing Costs

Purchase Price, Points and Closing Costs	\$1,650,000
Investment - Cash	\$825,000
First Loan (Fixed)	\$825,000
nvestment Information	
Purchase Price	\$1,650,000
Price per Unit	\$206,250
Price per SF	\$213.18
Expenses per Unit	(\$6,185)
ncome, Expenses & Cash Flow	
Gross Scheduled Income	\$167,772
Total Vacancy and Credits	(\$5,033)
Operating Expenses	(\$49,480)
Net Operating Income	\$113,259
Debt Service	(\$62,575)
	\$50,685

Financial Indicators

Financial indicators	
Cash-on-Cash Return Before Taxes	6.14%
Debt Coverage Ratio	1.81
Capitalization Rate	6.86%
Gross Rent Multiplier	9.83
Gross Income / Square Feet	\$21.68
Gross Expenses / Square Feet	(\$6.39)
Operating Expense Ratio	30.40%



4886 Lexington Avenue | Los Angeles, CA 90029

Unit	Description	Current Rent	Pro Forma Rent Comments	
4886	1+1	\$1,252	\$2,300	
	1+1	\$1,380	\$2,300	
4888	1+1	\$2,000	\$2,300	
	1+1	\$1,876	\$2,300	
4890	1+1	\$1,338	\$2,300	
	1+1	\$2,170	\$2,300	
4892	1+1	\$1,565	\$2,300	
1184	1+1	\$2,400	\$2,300 Vacant	

INVESTMENT DETAILS

Fixed

8 Units in East Hollywood! 4886 Lexington Avenue | Los Angeles, CA 90029

\$825,000

30 years

30 years

6.50%

\$5,215

Analysis						
Analysis Date					De	ecember 2024
Property						
Property Type						Multifamily
Property					8 Units in Ea	st Hollywood!
Address					4886 Lexir	ngton Avenue
City, State					Los Ange	eles, CA 90029
Year Built						1925
Purchase Information						
Purchase Price						\$1,650,000
Units						8
Total Rentable SF						7,740
Lot Size						5,515 sf
Income & Expense						
Gross Operating Income						\$162,739
Monthly GOI						\$13,562
Total Annual Expenses						(\$49,480)
Monthly Expenses						(\$4,123)
Financial Information						
Initial Equity						\$825,000
Loans						
Туре	Debt	Term	Amort	Rate	Payment	LO Costs



Investment Summary

investment summing	
Price	\$1,650,000
Year Built	1925
Units	8
Price/Unit	\$206,250
RSF	7,740
Price/RSF	\$213.18
Lot Size	5,515 sf
Floors	2
APN	5540-025-002
Cap Rate	6.86%
Market Cap Rate	9.93%
GRM	9.83
Market GRM	7.47

Financing Summary

Loan 1 (Fixed)	\$825,000
Initial Equity	\$825,000
Interest Rate	6.5%
Term	30 years
Monthly Payment	\$5,215
DCR	1.81

Unit Mix & Annual Scheduled Income

Туре	Units	Actual	Total	Market	Total
1+1	8	\$20,972	\$167,772	\$27,600	\$220,800
Totals	8		\$167,772		\$220,800

Annualized Income

Actual	Market
\$167,772	\$220,800
(\$5,033)	(\$6,624)
\$162,739	\$214,176
(\$49,480)	(\$50,311)
\$113,259	\$163,865
(\$62,575)	(\$62,575)
\$50,685	\$101,290
\$9,221	\$9,221
\$59,906	\$110,512
	\$167,772 (\$5,033) \$162,739 (\$49,480) \$113,259 (\$62,575) \$50,685 \$9,221

Annualized Expenses

Allitualized Experises		
Description	Actual	Market
Building Insurance	\$3,452	\$3,452
Maintenance	\$6,711	\$6,711
Management Fees	\$0	\$6,711
Misc	\$1,500	\$1,500
Taxes - Personal Property	\$20,625	\$22,500
Trash Removal	\$7,755	\$0
Utilities	\$9,437	\$9,437
Total Expenses	\$49,480	\$50,311
Expenses Per RSF	\$6.39	\$6.50
Expenses Per Unit	\$6,185	\$6,289

PROPERTY DESCRIPTION

8 Units in East Hollywood! 4886 Lexington Avenue | Los Angeles, CA 90029



Charming 7,740 SF building situated on a 5,515 SF LARD1.5 zoned corner lot. The property is composed of eight (8) very spacious 1+1 units, each averaging over 950 square feet. The property was built in 1925, has charming features, high ceilings, arched doorways and each unit has a large den area. Each unit is separately metered for gas and electricity and has separate H20 heaters.

Extremely well located in the heart of East Hollywood, near Fountain Ave. & Vermont Ave., just a few minutes from the 101 Freeway. It's within close proximity to everything Hollywood and Los Feliz have to offer; like Square One, The Good Good, Melody, Found Oyster, Friends & Family, and many other restaurants & bars! Moreover, the property is just minutes away from the 101 freeway and has many nearby public transportation options. This location is deemed a "walker's paradise" with a walk score of 93 out of 100, given its close proximity to restaurants, grocery stores, and every day necessities. Kaiser Permanente Hospital, Children's Hospital and Los Angeles City College (LACC) are within one mile of the property as well as many Studios' providing many local employment opportunities in the local area.

The property is located in the City of Los Angeles and is subject to Rent Control.



PROPERTY PHOTOS

8 Units in East Hollywood! 4886 Lexington Avenue | Los Angeles, CA 90029





PROPERTY PHOTOS

8 Units in East Hollywood! 4886 Lexington Avenue | Los Angeles, CA 90029





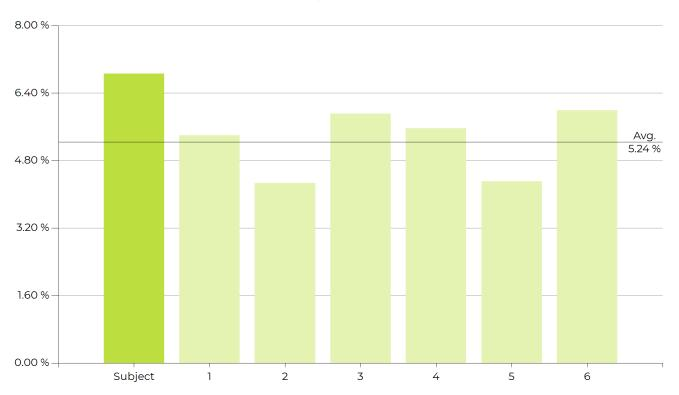
PROPERTY PHOTOS

8 Units in East Hollywood! 4886 Lexington Avenue | Los Angeles, CA 90029

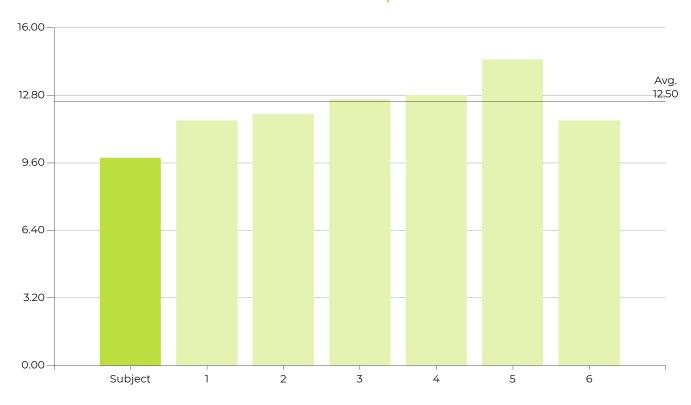




Cap Rate

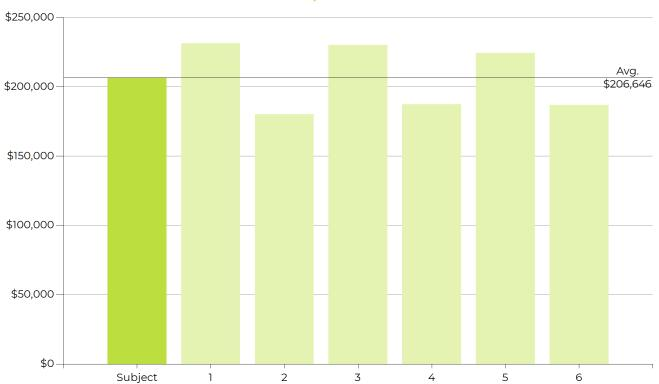


Gross Rent Multiplier

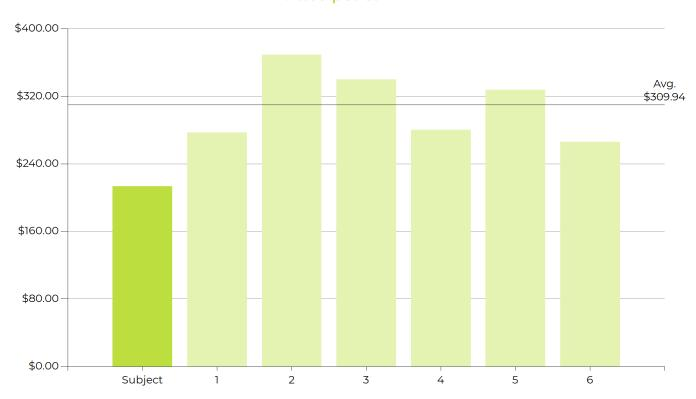








Price per SF





Sale Price	\$1,650,000	Units	Unit Type
Units	8	8	1+1
Price/Unit	\$206,250		
Price/SF	\$213.18		
Lot Size	5,515		
Cap Rate	6.86%		
GRM	9.83		
Year Built	1925		

8 Units in East Hollywood!

4886 Lexington Avenue, Los Angeles, CA 90029

Notes

No Parking



Sale Price \$1,850,000 Units Unit Type Units 4 1 Bedroom 1 Bath 8

4 2 Bedroom 1 Bath

6 1 Bedroom 1 Bath

Studio/Efficiency

Price/Unit \$231,250 Price/SF \$277.11 Lot Size 9,660 Cap Rate 5.4% 11.6 GRM

Year Built 1956 Sale Date 9/29/2023

Days-On-Mkt 78

924 N Kingsley

924 North Kingsley Drive, Los Angeles, CA 90029

Notes

Five (5) parking spaces.

Assumable financing with loan amount of \$1,420,000 at a 3.39% interest rate fixed until April 2027.



5449 Virginia Avenue, Los Angeles, CA 90029

Asking Price \$1,800,000 Units Unit Type Units 10 Price/Unit \$180,000 Price/SF \$369.08 Lot Size 7,502 4.27% Cap Rate GRM 11.9 Year Built 1923

Sale Date On Market

294 Days-On-Mkt

Notes

Eight (8) parking spaces. Special RSO Exemption not subject to Los Angeles Rent Stabilization.

SALE COMPARABLES

8 Units in East Hollywood! 4886 Lexington Avenue | Los Angeles, CA 90029



Sale Price Units Price/Unit Price/SF Lot Size Cap Rate GRM Year Built

10 \$230,000 \$339.93 8,488 5.91% 12.6 1949 10/13/2023

\$2,300,000 Units Unit Type 10 1 Bedroom 1 Bath

Sale Date 1646 North Harvard Boulevard, Los Angeles, CA 90027

Six (6) parking spaces.



1000 N Oxford Ave

1000 North Oxford Avenue, Los Angeles, CA 90029 Days-On-Mkt

Notes

No parking. Listed by Nicole Apostolos.

Asking Price \$1,499,000 Units 8 Price/Unit \$187,375 Price/SF \$280.19 Lot Size 4,200 Cap Rate 5.56% GRM 12.8 Year Built 1928 Sale Date

On Market 103

Units Unit Type

4 1 Bedroom 1 Bath 2 2 Bedroom 1 Bath

2 Studio/Efficiency



5806 La Mirada Avenue, Los Angeles, CA 90038

Asking Price Units Price/Unit Price/SF Lot Size Cap Rate GRM Year Built Sale Date Days-On-Mkt

\$1,795,000 \$224,375 \$327.49 7,503 4.31% 14.5 1954 On Market 76

Units Unit Type

1 Bedroom 1 Bath

Four (4) parking spaces. Originally listed at \$1,875,000.

SALE COMPARABLES

8 Units in East Hollywood! 4886 Lexington Avenue | Los Angeles, CA 90029



4563 Fountain Avenue, Los Angeles, CA 90029

Asking Price \$1,495,000 Units 8 Price/Unit \$186,875 Price/SF Lot Size 6,970 Cap Rate 5.99% GRM 11.6 Year Built 1923 Sale Date

Days-On-Mkt

93

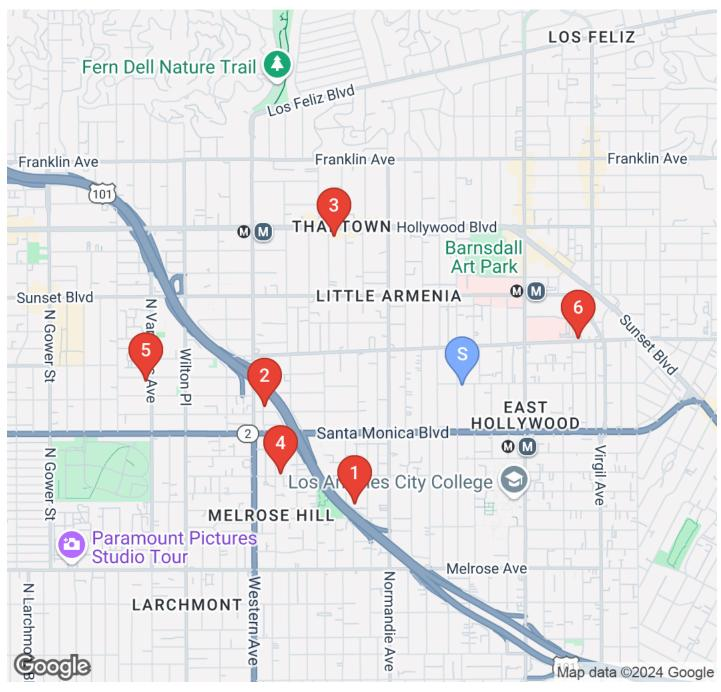
\$186,875 \$265.83 6,970 5.99% 11.6 1923 In Escrow

Units Unit Type

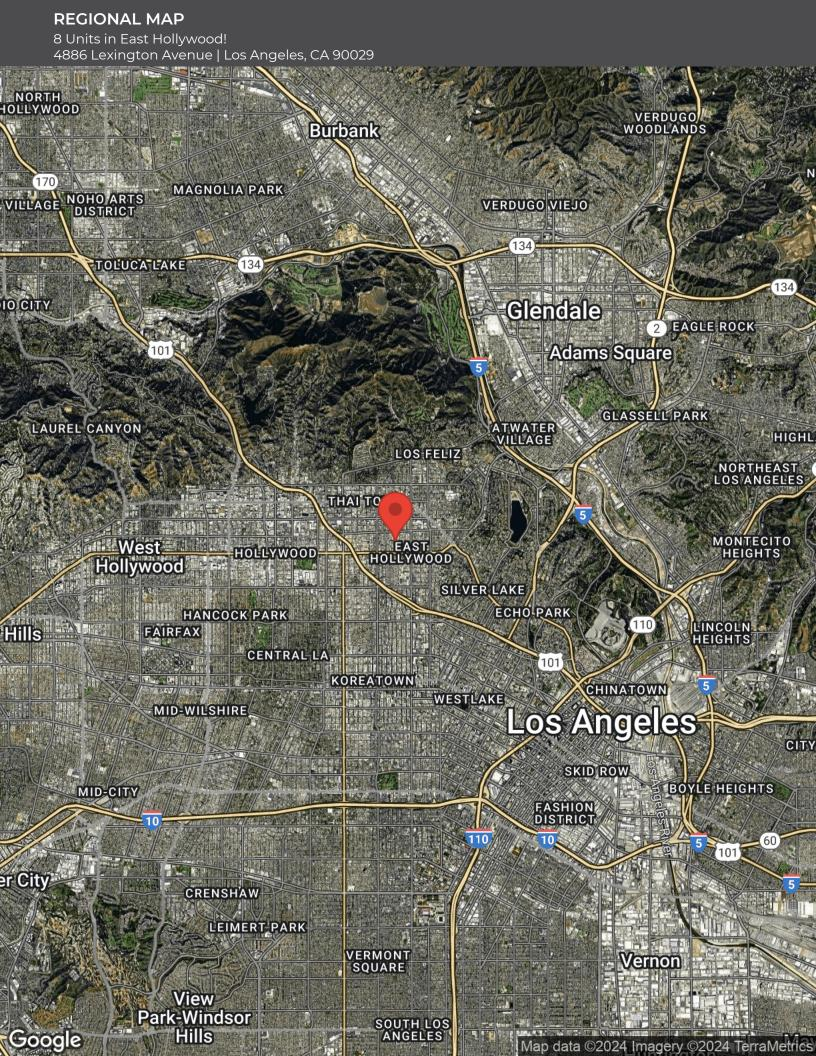
8 1 Bedroom 1 Bath

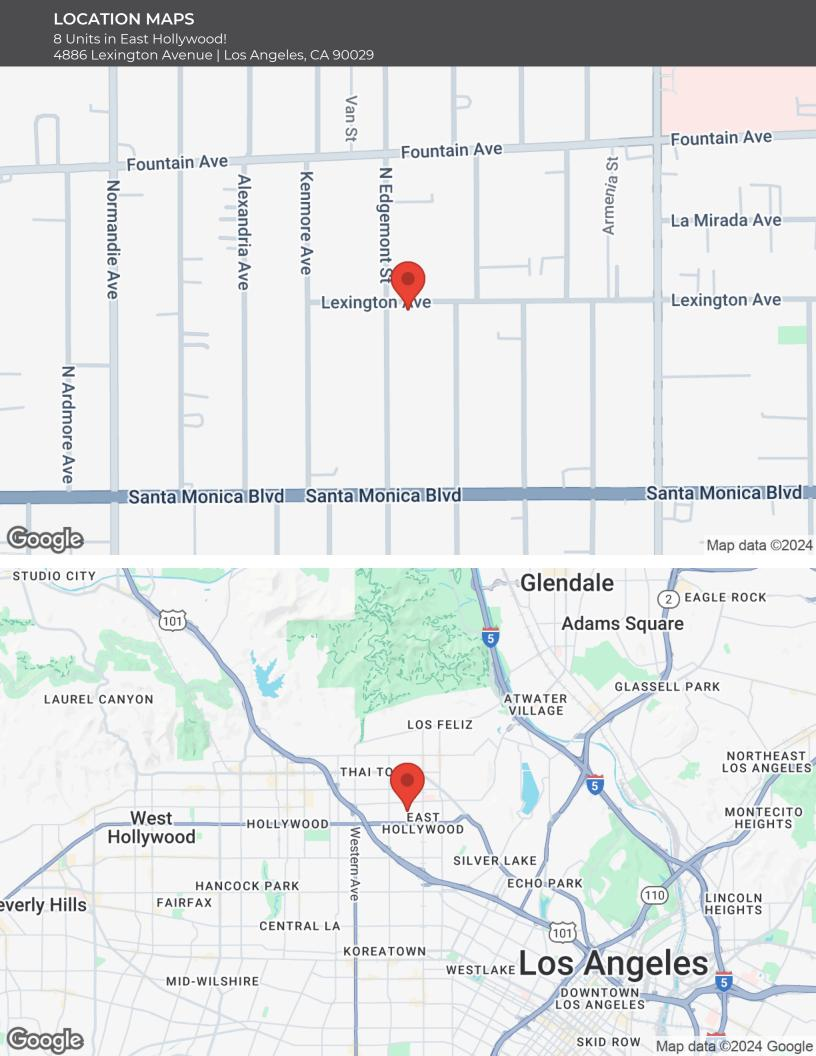
Notes

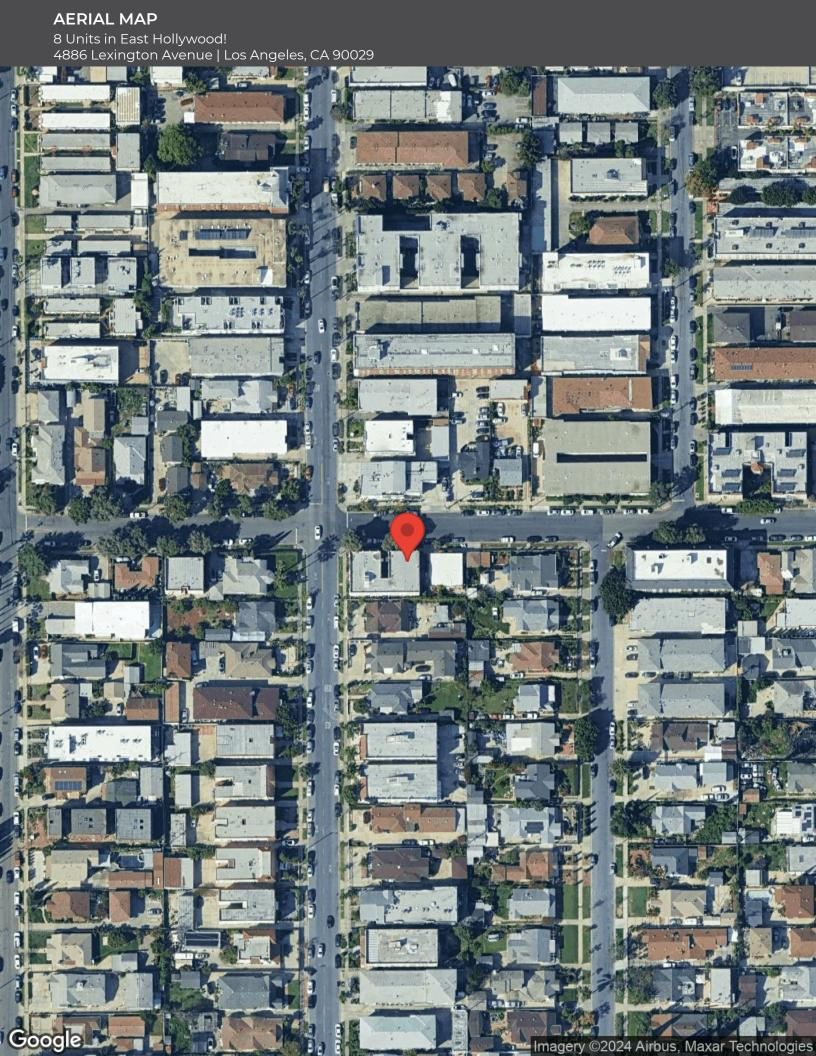
Two (2) units delivered vacant. Four (4) parking spaces.



- 4886 Lexington Avenue Los Angeles, CA, 90029 \$1,650,000
- 1646 North Harvard Los Angeles, CA, 90027 \$2,300,000
- 4563 Fountain Avenue Los Angeles, CA, 90029 \$1,495,000
- 924 North Kingsley Drive Los Angeles, CA, 90029 \$1,850,000
- 1000 North Oxford Avenue Los Angeles, CA, 90029 \$1,499,000
- 5449 Virginia Avenue Los Angeles, CA, 90029 \$1,800,000
- 5806 La Mirada Avenue Los Angeles, CA, 90038 \$1,795,000

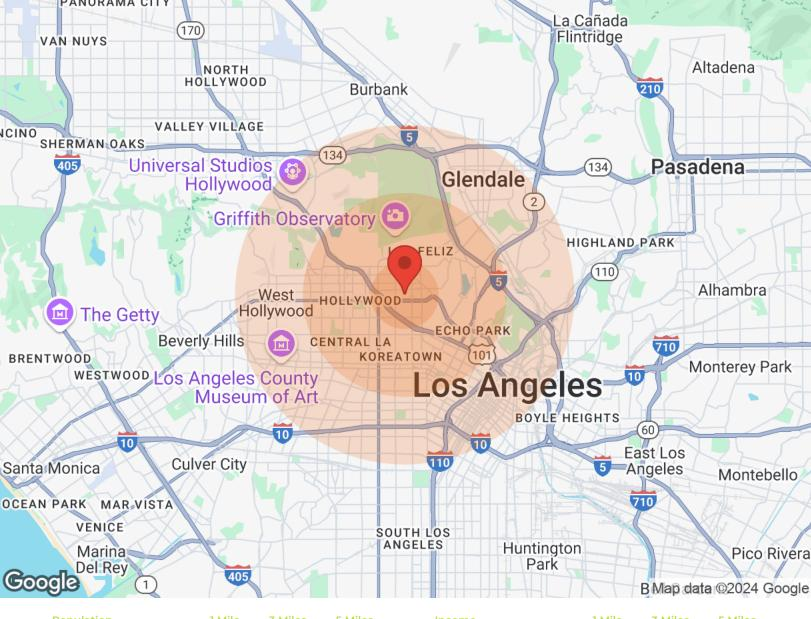






BUSINESS MAP 8 Units in East Hollywood! 4886 Lexington Avenue | Los Angeles, CA 90029 THAL TOWN Prospect Ave The Coffee Bean & Tea Leaf lolo wine bar & restaurant ffee Co. Starbucks 🧤 🔊 Found Oyster Fountain Ave. ountain Ave Square One Dining the good good | Vegan Kitchen + Bakeshop Santa DeSano Pizza Bakery Santa Monica Blyc ROSE HILL Melrose Ave Melrose Ave Google Map data ©2024 Google Imagery ©2024 Airbus, Maxar Technologies

DEMOGRAPHICS 8 Units in East Hollywood! 4886 Lexington Avenue | Los Angeles, CA 90029 PANORAMA CITY (170)VAN NUYS NORTH HOLLYWOOD Burbank VALLEY VILLAGE NCINO 5 SHERMAN OAKS (134)



Population	1 Mile	3 Miles	5 Miles
Male	44,434	250,912	534,967
Female	41,064	233,294	508,062
Total Population	85,498	484,206	1,043,029
Age	1 Mile	3 Miles	5 Miles
Ages 0-14	13,391	76,126	161,400
Ages 15-24	8,937	48,576	104,280
Ages 25-54	41,214	235,139	495,619
Ages 55-64	10,452	60,200	131,153
Ages 65+	11,504	64,165	150,577
Race	1 Mile	3 Miles	5 Miles
White	41,865	212,437	485,577
Black	1,948	14,160	63,034
Am In/AK Nat	209	1,581	2,869
Hawaiian	4	75	108
Hispanic	48,341	256,941	504,454
Multi-Racial	59,446	314,758	618,456

Income	1 Mile	3 Miles	5 Miles
Median	\$36,822	\$40,248	\$41,431
< \$15,000	7,178	35,769	82,414
\$15,000-\$24,999	5,641	29,764	58,658
\$25,000-\$34,999	4,159	26,011	48,766
\$35,000-\$49,999	4,907	29,136	56,467
\$50,000-\$74,999	5,183	31,014	64,991
\$75,000-\$99,999	2,712	16,153	36,078
\$100,000-\$149,999	2,163	15,119	36,611
\$150,000-\$199,999	598	5,873	14,271
> \$200,000	366	7,008	17,238
Housing	1 Mile	3 Miles	5 Miles
Total Units	36,275	220,430	467,883
Occupied	34,147	203,343	431,277
Owner Occupied	2,922	32,113	85,136
Renter Occupied	31,225	171,230	346,141
Vacant	2,128	17,087	36,606

